abcam

Product datasheet

LDH-Cytotoxicity Assay Kit (Fluorometric) ab197004

10 References 3 Images

Overview

Product name	LDH-Cytotoxicity Assay Kit (Fluorometric)		
Detection method	Fluorescent		
Sample type	Adherent cells, Suspension cells		
Assay type	Enzyme activity (quantitative)		
Sensitivity	100 cells/well		
Assay time	0h 20m		
Species reactivity	Reacts with: Mammals, Other species		
Product overview	LDH Assay Kit (Cytotoxicity, Fluorometric) (ab197004) provides a sensitive, quick, and easy way to detect LDH (lactate dehydrogenase) released from damaged cells.		
	In the LDH assay, LDH converts lactate to pyruvate and NADH, which reduces a proprietary probe to an intensely fluorescent product (Ex/Em = 535/587 nm).		
	The amount of fluorescence is directly proportional to the number of damaged cells.		
	The assay is adaptable to high-throughput format and can be completed in less than 20 min. Sensitivity: ~ 100 cells. 5µl of cell culture media required per assay.		
Notes	This product is manufactured by BioVision, an Abcam company and was previously called K314 PicoProbe™ LDH-Cytotoxicity Fluorometric Assay Kit. K314-500 is the same size as the 500 test size of ab197004.		
	Alternative LDH assays		
	lf you would like to use a fluorometric assay, please refer to <u>LDH-Cytotoxicity Assay Kit</u> <u>(Fluorometric) (ab197004)</u> .		
	This kit is more sensitive than the colorimetric LDH Cytoxicity Assay Kit ab65391.		
	To measure LDH activity in sample types such as serum, plasma, and cell lysates, we recommend LDH assay kit ab102526.		
	Related products and guides to cytotoxicity / cell viability / proliferation assays		
	Review our <u>cell health assay guide</u> to learn about our other kits to perform a <u>cell viability</u> <u>assay, cytotoxicity assay</u> or <u>cell proliferation assay</u> .		
Platform	Microplate reader		

Properties

Otomo vo in official	Otomo et 00%0. Dis ses sefente meste colo
Storage instructions	Store at -20°C. Please refer to protocols.

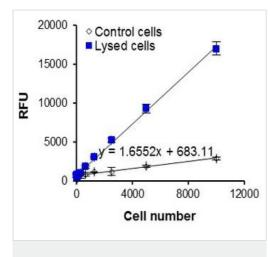
Cytoplasm.

Components		500 tests	500 tests
Developer Mix I		1 vial	1 vial
LDH Assay Buffer		1 x 50ml	1 x 50ml
LDH Positive Control		1 x 20µl	1 x 20µl
Lysis Buffer II		1 x 5ml	1 x 5ml
PicoProbe III		1 x 2ml	1 x 2ml
Pathway	Fermentation; pyruvate fermentation to lactate; (S)-lactate from pyruvate: step 1/1.		
Involvement in disease	Defects in LDHA are the cause of glycogen storage disease type 11 (GSD11) [MIM:612933]. A metabolic disorder that results in exertional myoglobinuria, pain, cramps and easy fatigue.		
Sequence similarities	Belongs to the LDH/MDH superfamily. LDH family.		
Post-translational	ISGylated.		

Images

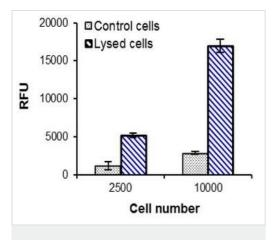
modifications

Cellular localization

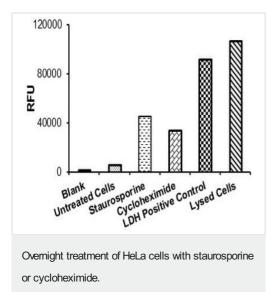


Untreated Jurkat cells or treated with Cell Lysis Solution.

Untreated Jurkat cells (low control) or treated with Cell Lysis Solution for 30 min (high control).



Relative Fluorescence Units of untreated Jurkat cells or treated with Cell Lysis Solution.



Relative fluorescence units of untreated Jurkat cells (low control) or treated with Cell Lysis Solution for 30 min (high control).

Overnight treatment of HeLa cells with 100µM of staurosporine or 3µM of cycloheximide. LDH released into the medium was measured along with blank, untreated cells (low control), LDH Positive Control, and lysed cells (high control)

Please note: All products are "FOR RESEARCH USE ONLY. NOT FOR USE IN DIAGNOSTIC PROCEDURES"

Our Abpromise to you: Quality guaranteed and expert technical support

- Replacement or refund for products not performing as stated on the datasheet
- Valid for 12 months from date of delivery
- Response to your inquiry within 24 hours
- We provide support in Chinese, English, French, German, Japanese and Spanish
- Extensive multi-media technical resources to help you
- · We investigate all quality concerns to ensure our products perform to the highest standards

If the product does not perform as described on this datasheet, we will offer a refund or replacement. For full details of the Abpromise, please visit <u>https://www.abcam.com/abpromise</u> or contact our technical team.

Terms and conditions

• Guarantee only valid for products bought direct from Abcam or one of our authorized distributors